LECTURE 3:

Exploring Assessment Tools

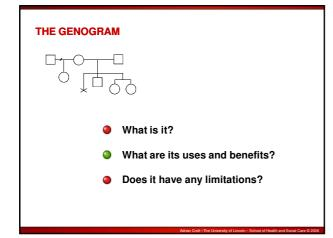


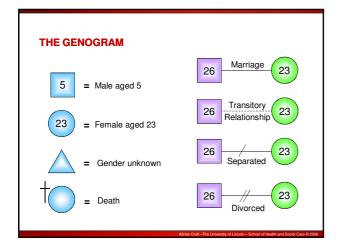
Through this lecture and the seminar activities we will:

- Sector Assessment Tools
- Second Se
- Ocnsider some of the benefits and limitations
- Sector 2 Sec

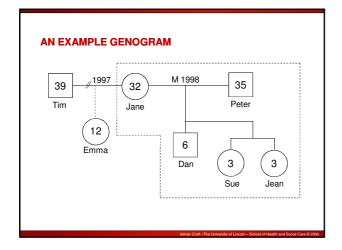
The Assessment Tools we will focus upon:

- The Genogram
- The EcoMap
- The Culturagram
- The Timeline Chart
- The Life Events Road Map

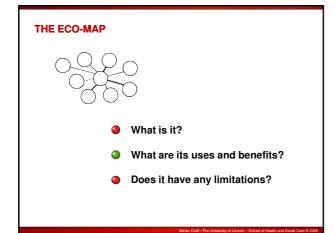




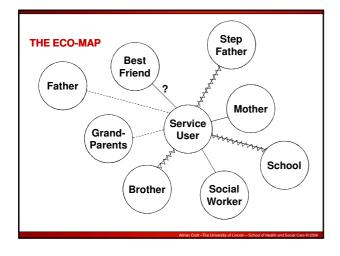




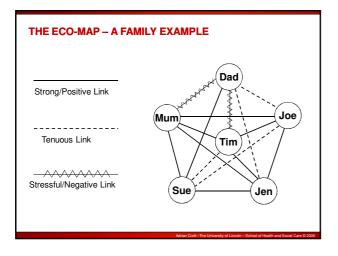




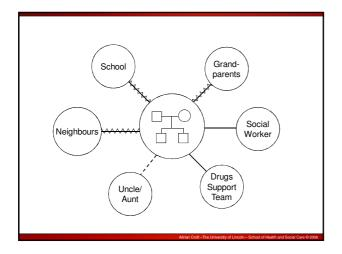
THE ECO-MAP	
	Oteran (Depition Link)
	Strong/Positive Link Tenuous Link
	Stressful/Negative Link







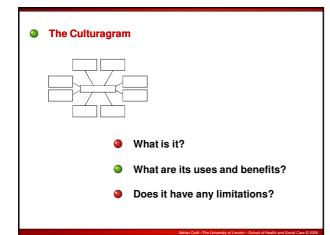




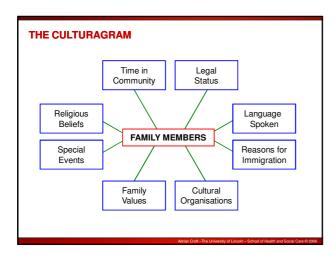


Creative application of the EcoMap

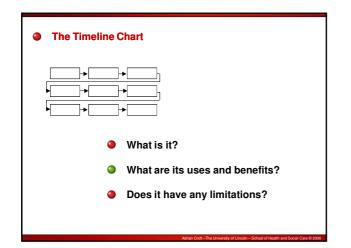
- Assessment EcoMap
- Intervention outcomes planning EcoMap
- Evaluation EcoMap




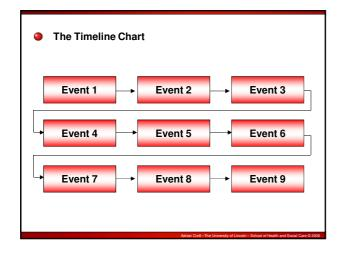




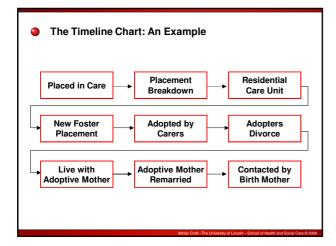




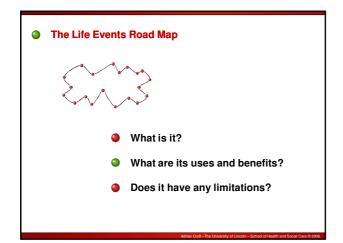


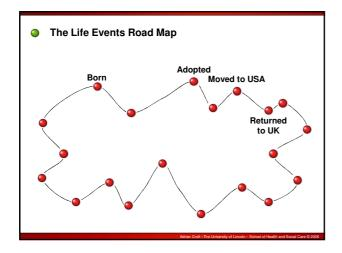




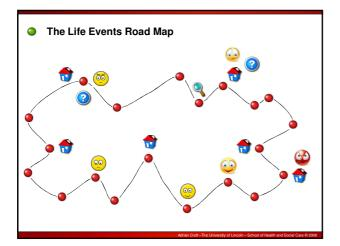















Professional Processes Suggested Further Reading Lecture: Exploring Assessment Tools

Following on from the **Lecture** read/or revisit **Chapter 2 of Parker and Bradley** to examine in more detail the use of assessment tools.

GenoPro (Shareware) http://www.genopro.com/

This program enables you to create professional Geneograms and EcoMaps – The evaluation copy Inserts a watermark on all charts created.

SmartDraw http://www.smartdraw.com/